



A0139525 Jales-R WW 15Watt COB-LED 941Lm 3000K White Housing

Lamptype: recessed down-light Reflector: 30.5° with homogeneous light beam CRI: 80

Housing: solid Aluminium white powdercoated RAL9003

Weight: 0.49 Kg

Dimensions fixture: ϕ 90 x H68 mm Fixture Classification: IP-40 Class III

Operating Power: Constant Current 700mA

Vf: 20.75

Fixture included:

20cm mounted cable with male connector













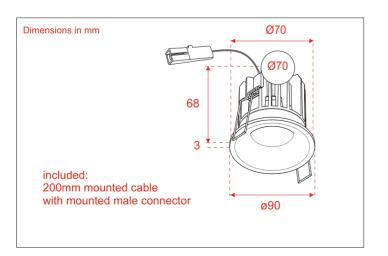













Height	Jales-R WW (3000K) 30.5°	Diam.	Avg.	Nadir.E
0.5m		0.27m	6534 Lx	8872 Lx
1.0m		0.55m	1633 Lx	2215 Lx
1.5m		0.82m	726 Lx	985 Lx
2.0m		1.09m	408 Lx	554 Lx
2.5m		1.36m	295 Lx	400Lx
3.0m		1.64m	181 Lx	246 Lx





B Non-Dimmable, using the LED Constant current Driver 700mA 18W (ordernr: A9950700)

Housing: Blue ABS Weight: 0.1 Kg

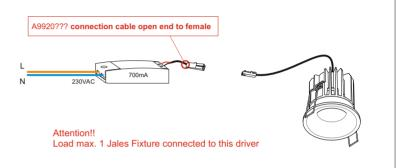
Dimensions in mm: 113 x 44 x 37.5 Primair: 220-240V AC / 0.11A Sec: constant current 700mA Forward Voltage: 6-26V

Working Temperature: -20° ~ +50°C

 $Tc = 90^{\circ}C$

Classification: IP-20 Class II







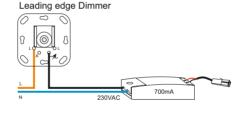
Housing: Blue ABS Weight: 0.1 Kg

Dimensions in mm: 113 x 44 x 37.5 Primair: 220-240V AC / 0.11A Sec: constant current 700mA Forward Voltage: 6-26V Working Temperature: -20° ~ +50°C

Classification: IP-20 Class II

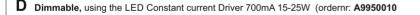








Attention!! Load max. 1 Jales Fixture connected to this driver

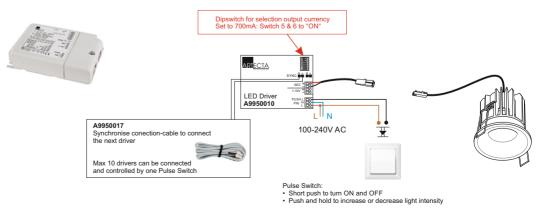


Housing: White ABS Weight: 0.11Kg

Dimensions in mm: 103 x 67 x 21

Constant current must be set to 700mA Set microswitches 1 + 2 to "ON"

@230VAC 700mA 25W / Vf: 2-36 @110VAC 700mA 15W / Vf: 2-28



Attention!!

Load max. 1 Jales Fixture connected to this driver

